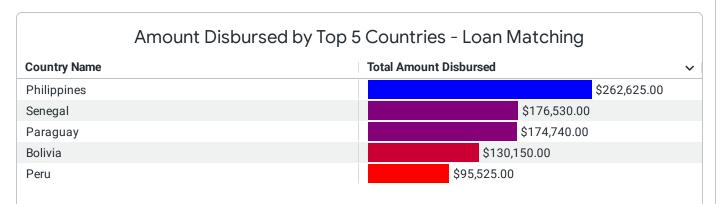
Loan Matching Dashboard

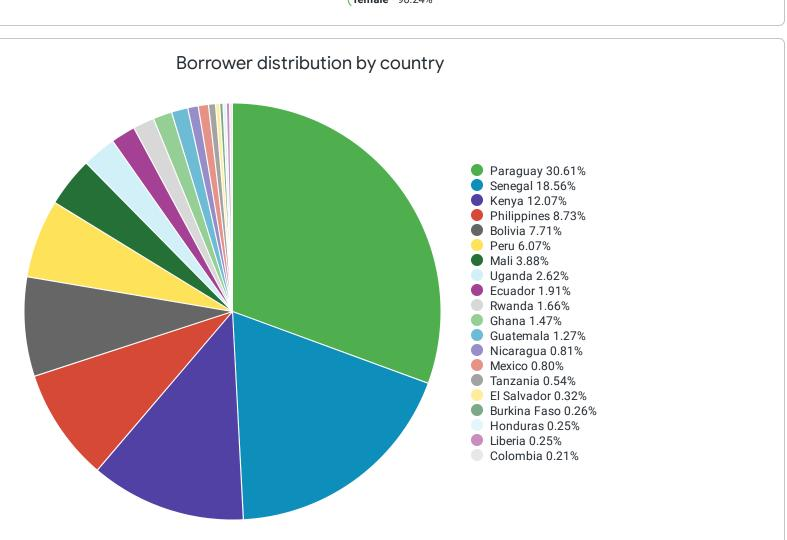
Contract Entity Name is 2sic Internet Solutions

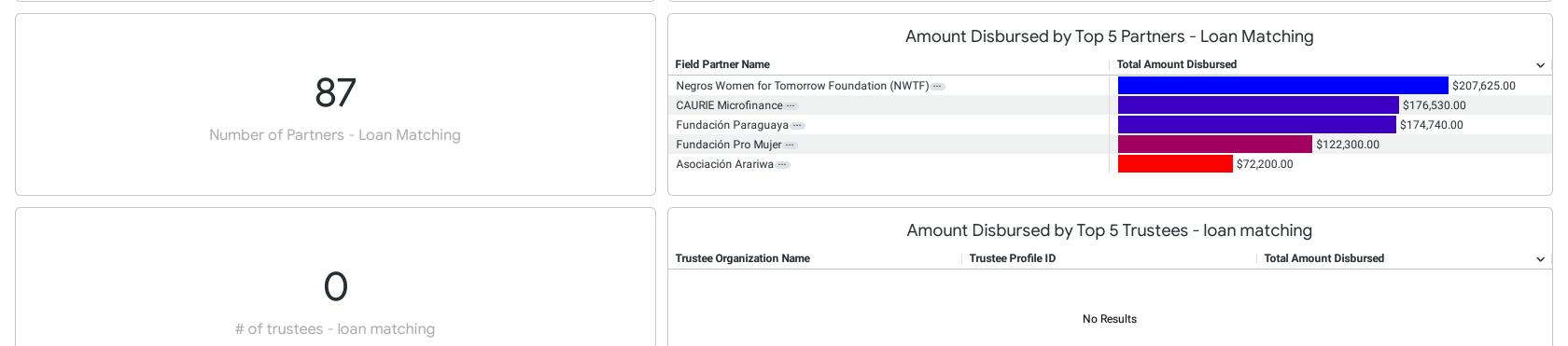
Account Statement - Loan Matching																
Contract Entit	Fund Account	Management	Total Amount 🗸	Total Amount	Total Amount	Total Amount	Total Amount	Total Amount	Total Amount	Total Amount	Total Amount	Fees and Don	Total Amount	Current Balance	Amount Outst	
2sic Internet	1,547,025	loan_matcher	\$124,507.50	\$119,599.25	\$1,236,130.00	\$1,220,705.00	\$1,461.37	\$5,586.62	\$15,425.00	\$409.60	\$1,156,973.26	\$16,360.76	\$0.00	\$43,363.23	\$57,735.52	
Totals			\$124,507.50	\$119,599.25	\$1,236,130.00	\$1,220,705.00	\$1,461.37	\$5,586.62	\$15,425.00	\$409.60	\$1,156,973.26	\$16,360.76	\$0.00	\$43,363.23	\$57,735.52	
							Number of Borrowers by Gender (Pie Chart) - Loan Matching									
60,164 # of Female Entrepreneurs - Loan matching							male - 9.76%									
66,669 Number of Borrowers - Loan matching							female - 90.24%									

43

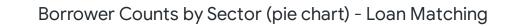
Number of Countries - Loan Matching

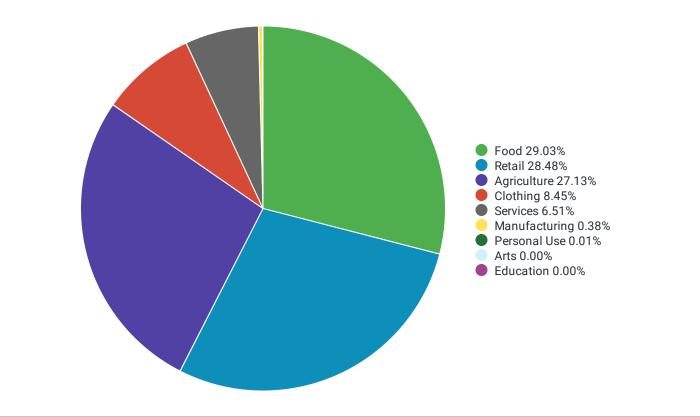






Borrower Counts by Sector - Loan Matching ∧ Number of Borrowers Fully Funded Loan Sector Agriculture 18,086 Arts 1 5,635 Clothing 1 Education Food 19,353 256 Manufacturing Personal Use 4 Retail 18,990 4,343 Services Totals 66,669





Loans matched by attribute/theme								
Lender Loan Bundle	Number of Borrowers Fully Funded							
Vulnerable Groups		59						
Refugees/Displaced		59						
Job Creation	7							
SME	7							
Underfunded Areas	7							
Totals		59						

